# **Quarto Lamp**

Design: Torsten Thorup & Claus Bonderup





Simple shapes. Organic materials. Copper, brass, zinc which will age gracefully.

**QUARTO** is designed by Torsten Thorup and Claus Bonderup back in the 80'es, but is still going strong due to its classic circular shape. However, the Quarto from Focus Lighting differs from the many similar products because it ends up in a cylindrical shape. This completes and adds harmony to the shape. Throughout the years Quarto has proven its ability to adding quality to and adjusting to its environement.



### Sizes:

270 and 380 mm 270 mm suitable for mounting on wall or bollard

# Finish:

Interior: white, black, graphite grey, polished copper or brass, matt or shiny chrome.

Exterior: white, black, graphite grey, corten brown, brushed copper, polished brass, galvanised.

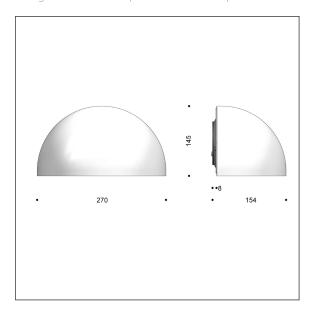
### Lamp types:

LED

Various types with E27 base, e.g. Philips Core Pro LED, 9 or 15 watts.

# **Quarto 270 exterior - LED**

Design: Torsten Thorup & Claus Bonderup



# Luminaire specification:

Material: Galvanised steel, brass, or copper

Coating: White: RAL 9010

Black: RAL 9005 or Noir 900 SN351F

Graphite grey: YW355F Corten brown: YX355F


Screen: PMMA, opal white Mounting: On wall or wall box

Connection: max 2 cables 2 x 1.5 mm<sup>2</sup> into terminal

block, 4 mm<sup>2</sup>

Classification: IP45, class I, available in class II

Weight: 1.3 kg



# Lamp and driver specification:

LED type: Bridgelux V8 Energy consumption: 6, 9, or 12 W

Operational life: min 100,000 hours at ta max 25°C, L90B10

Colour temperature: 2700, 3000, or 4000 Kelvin

Energy eff. class: F

Colour rendering: min 90 Ra
Colour accuracy: 3 Steps SDCM
Output ratio: 76 per cent

Driver: LED driver, 20 W, dimming optional - see below

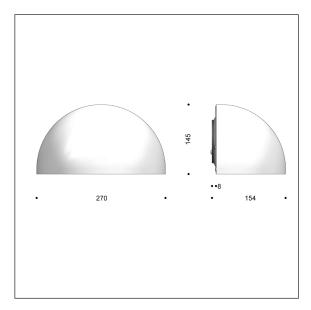
Operational life: min 100,000 hours

# **Product codes:**

Item No.	<b>Lamp type</b> Select colour, colour tempera					erature, dimming, etc in the table below.				
6807-	6 W Bridgelux V8, 250 mA									
6803-	9 W Bridgelux V8, 350 mA									
6804-	12 W Bridgelux V8, 500 mA									
Combine with:	Colour		Colour temperature		Dimming		Classification			
	1	white	927	2700 K, 90 Ra	٧	1-10 V	empty	class I		
	3	black RAL 9005	930	3000 K, 90 Ra	D	DALI	K	class II		
	4	graphite grey	940	4000 K, 90 Ra	R	bluetooth sensor				
	6	polished brass								
	8	polished copper								
	9	galvanised								
	17	corten brown								
	66	black noir 900								
Example:	6804	-8930K = Quarto 27	0 exteri	or, copper, 12 W LED	, 3000	K 90 Ra, no dimming,	class II			

# Quarto 270 exterior - E27

Design: Torsten Thorup & Claus Bonderup



# Luminaire specification:

Material: Galvanised steel, brass, or copper

Coating: White: RAL 9010

Black: RAL 9005 or Noir 900 SN351F

Graphite grey: YW355F Corten brown: YX355F PMMA, opal white

On wall or wall box Connection: max 2 cables 2 x 1.5 mm<sup>2</sup> into terminal

block, 4 mm<sup>2</sup>

Classification: IP45, class I Weight: 1.1 kg

Screen:

Mounting:

### **QUARTO 270 E27**

Lamp type: max 57 W, max L/Ø: 110/56 mm

Output ratio: 58 per cent

For private homes we recommend the LED lamps

specified below.

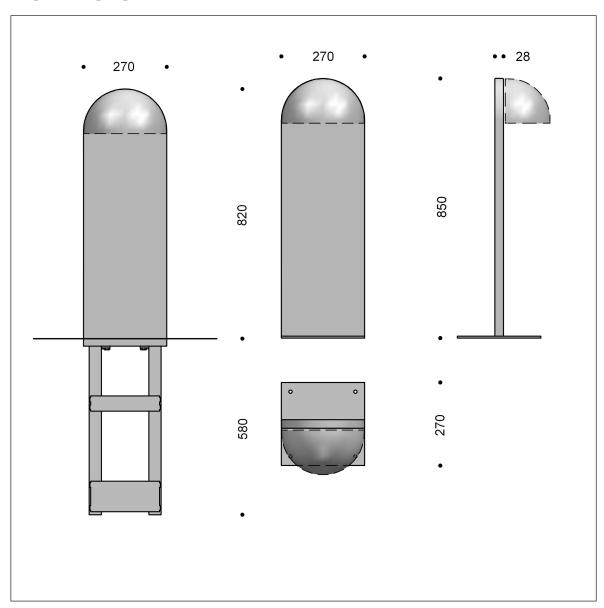
# **Product codes:**

QUARTO 270 ex	cterio	r for wall or bolla	rd mo	unting, E27							
Item No.	E27 variants Select colour in the table below.										
6001-	max 57 W, max length 110 mm, max diameter 56 mm										
Combine with:	Colour										
	1	white									
	3	black RAL 9005									
	4	graphite grey									
	6	polished brass									
	8	polished copper									
	9	galvanised									
	17	corten brown									
	66	black noir 900									
Example:	6001-9 = Quarto 270 exterior, E27, galvanised										
Optional											
1100-2	Philips Core Pro LED, 9 W, 2700 K, 80 Ra, 15,000 hours										
1100-3	Phili	Philips Core Pro LED, 9 W, 3000 K, 80 Ra, 15,000 hours									
1100-6	A60 Deco Aurora LED dimmable, 7.5 W, 2700 K, 80 Ra, 20,000 hours										

# FOCOS-L



Design: Focus Lighting



# **Specification:**

Material: Galvanised steel or copper

Mounting: Delivered with rooted base for embedment or flanged base. Leads in the bollard.

Connection: In the luminaire Weight: 15-16 kg

# **Product codes:**

Item No.	Heig	ght: 850 mm	Select material below.						
7006-	root	rooted base							
7007-									
		•							
Combine with:	Material								
	8	copper							
	9	galvanised							
		-							
Example:	ted base, galvanised								